

SPARK DYN LED

₹ (€ IP40

SPARK DYN LED is a Dynamic System Emergency Lighting luminaire based on SPARK **SGN LED** luminaire components.

The luminaire consists of two parts. The main part with cross/arrow modules, evacuation sign in the ISO 7010 standard, electronics and optional battery. The mounting part is variable and is dedicated to various types of mounting.

Safety sign visibility:



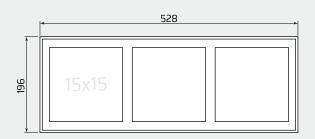














LUMINAIRE FEATURES

- Luminaire shows the directions of escape
- LED indicators signalling the luminaire state
- Deep discharge battery protection
- A lot of mounting types
- · Housing is made of aluminum, lamp shade of PMMA
- · Installation inside the building
- A lot of size variants
- Modular construction
- · One-sided and two-sided

MATERIAL

Housing material - powder coated aluminum, steel

Housing colour - \bigcirc RAL 9003, other colours on special order

Lamp shade material - PMMA

TECHNICAL DATA


Supply voltage	195-265V AC 50/60Hz
Protection class	1
Ingress protection	IP40
Light source	LED modules ¹⁾
Light source supply power	2-6W
Sign visibility	30m
Light source lifespan	> 50 000h
Battery type	Ni-Cd, Ni-MH

Battery voltage	6V; 7.2V; 8.4V
Battery recharging time	< 24h
Emergency operation time	1h; 2h; 3h
Ambient temperature	+5 - +40°C
Communication technology	CT-LOOP
Supply cable cross-section area	0.5 - 2.5 mm ²
Suitable for through wiring	YES
Non eychangeable, but corviveable light course; eycha	angoahla hattoru

¹⁾ Non-exchangeable, but serviveable light source; exchangeable battery

LUMINAIRE MESSAGES

The signs of arrow, cross and evacuation sign state are totally independently configurable for a given visual message. An arrow sign may be rotated every 45 degrees.



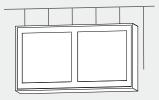
2/4 www.hybryd.eu



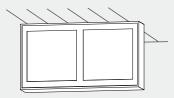
MOUNTING TYPES

W1 - back to the wall

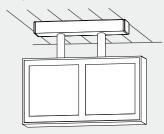
W34 – back to the wall (cables introduced from the top)



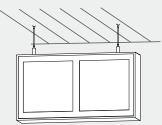
C27 - directly to the ceiling



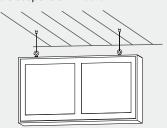
C29 - on a rigid suspension



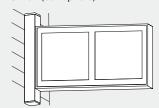
C37 - on a flexible suspension - cable lock



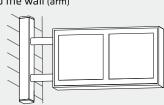
C41 - on a flexible suspension - hooks



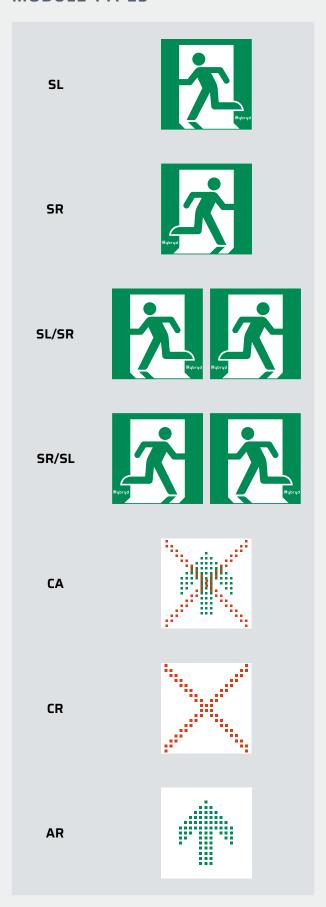
W16 – side to the wall (semaphore)



W33 – side to the wall (arm)



MODULE TYPES





ORDERING

	SPARK DYN LED	0000	- EN -	2M -	SS -	SR	- CA	- NI	N -	1h	- W33	- L050	- 9003	- FT
Variant:														
0000 – base version with built-in ba														
0020 — version without built-in batt	tery													
0030 – DEMO version														
Number of modules:														
2M – two modules														
3M – three modules														
Luminaire type:														
SS – single-sided														
DS – double-sided														
First module type:														
SR – sign to the right														
SR/SL – sign to the right/left (DS)														
CA – arrow/cross module														
CR – cross module														
AR – arrow module														
Second module type:														
SL – sign to the left														
SR – sign to the right														
SI/LR — sign to the left/right (DS)														
SR/SL – sign to the right/left (DS)														
CA – arrow/cross module														
CR – cross module														
AR – arrow module														
Third module type:														
NN – not applicable (for 2M)														
CA – arrow/cross module														
CR – cross module														
AR – arrow module														
Emergency operation time:														
1h – emergency operation time of 6	O minutes													
3h – emergency operation time of 1														
NN – not applicable (for 0020 version														
Mounting types:	,													
W1 – back to the wall														
W16 – side to the wall														
W33 – side to the wall with arm														
W34 – back to the wall (cables inser	rted from above)													
C27 – directly to the ceiling	nea nom above,													
C29 – on a rigid suspension														
C37 – on a flexible suspension														
C41 – on a flexible suspension – hoo	nks													
Distance between the outer edge of		mountin	n surface											
L050 - 50cm*	e noading and the		5 Januare											
X – not applicable (W1, W16, W34, C2	27 (37)													
Housing colour:	_1, (31)													
9003 - \(\text{RAL 9003}														
– other on special order														
omer on special order														

^{*)} For C29 - total distance from the ceiling to the bottom of the luminaire. Choose a value between 30 and 200 cm.
For W33 - total distance of the outer side of the luminaire from the wall. Choose a value between 50 and 80 cm for 2M, 67 and 97 for 3M.

4/4 www.hybryd.eu