HYBRYD

PRIMOS SGN LED

PRIMOS SGN LED is a low power surface mounted LED luminaire designed for emergency escape lighting. Its main task is to indicate escape routes by means of internally illuminated evacuation sign in the ISO 7010 standard.

It is available as single sided for wall mounting or as single sided with additional accesory (double sided flag) for ceiling mounting.

ि (IP65	CNBOP-PIB 2844/2017
Safety s	ign visibilit <u>u</u>	J:

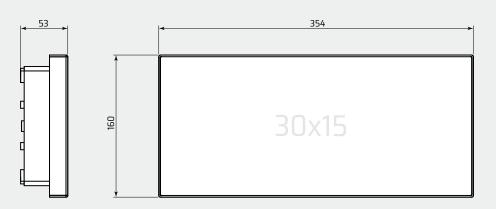
30x15cm











HYBRYD

LUMINAIRE FEATURES

- Luminaire shows the directions of escape
- LED indicators signalling the luminaire state
- Deep discharge battery protection
- Maintained/non-maintained operation mode
- Possibility of connecting to the monitoring system or collective power supply system
- A lot of mounting types
- Housing is made of PC/ABS plastic
- Additional mounting kits

TECHNICAL DATA

	AT, CT	230V AC 50/60Hz
Supply voltage	СВ	230V AC 50/60Hz 80 – 275V DC
	CBAM	230V AC 50/60Hz 170 – 275V DC
	LVAM	15 – 32V DC
Protection class	AT, CT	II
	CB, CBAM	I
	LVAM	III
Ingress protection		IP65
Light source		LED strips $^{1)}$
Light colour temperature		5000K
Light source supply power		1W
Sign visibility		30m
Light source lifespan		> 50 000h

AVAILABLE SYSTEMS

.....

AT – AUTOTEST – internal components, battery and light source tests being performed automatically

CT – CENTRALTEST – internal components, battery and light source tests being performed on command from the main unit of central management system H-300

CB – luminaire supplied from HVCBS (230V AC/ 216V DC), without address module

 \mbox{CBAM} – luminaire supplied from the HVCBS (230V AC/216V DC), with built-in address module and operating mode selection

LVAM – luminaire supplied with 24V DC from the LVDBS system, with built-in address module and operating mode selection

Battery type / voltage		Ni-CD; Ni-MH / 4,8V
Battery capacity		1.0Ah; 1.6Ah
Battery recharging time		< 24h
Emergency operation time	AT, CT	1h, 3h
	AT, CT	+5 - +45°C; TE: ²⁾ -20 - +45°C
Ambient temperature	CB, CBAM	-10 - +55°C; TE: ²⁾ -25 - +65°C
	LVAM	-25 - +70°C
Supply cable cross-section area		0.5 - 2.5mm ²
Supply cable diameter		≤ 13mm
Communication cable diameter		≤7mm
Suitable for through wiring		YES
Suitable for surface wiring		YES

¹⁾ Non-exchangeable, but serviceable light source; ²⁾ TE – extended temperature range

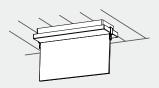
MATERIAL

Housing material – PC/ABS mix Housing colour – RAL 9016, other colours on special order Lamp shade material – PC opal

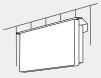
.....

ADDITIONAL ACCESORIES

Double-sided flag for PRIMOS ceiling mounted

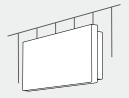


PRIMOS **W225** - increasing protection against weather conditions



MOUNTING TYPES

Back to the wall



Directly to the ceiling

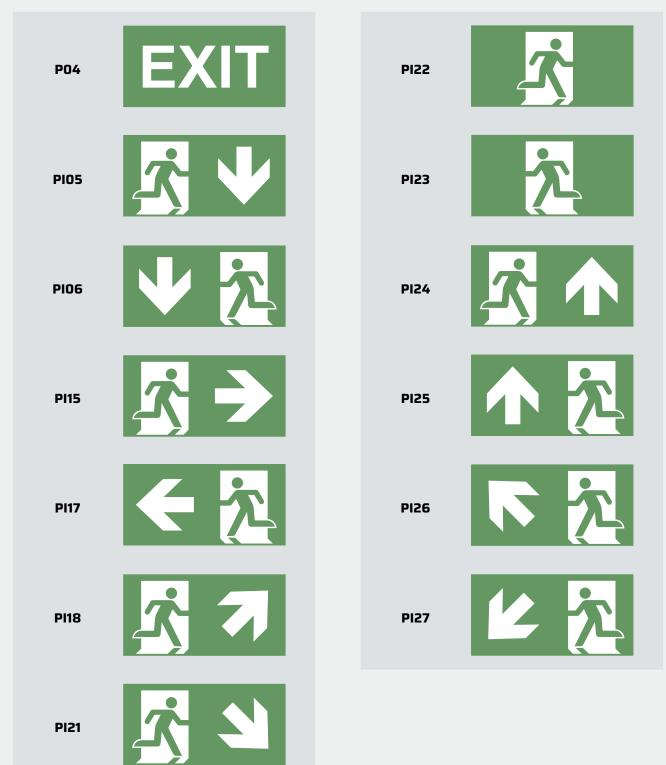
MOUNTING ACCESSORY FOR PRIMOS FAMILY OF LUMINAIRES

C101 – luminaires are suspended from the ceiling using cords or chains (ordered separately)

C114 – allows for external suspended mounting of luminaires using cords or chains (ordered separately)



SAFETY SIGNS



SET OF SAFETY SIGNS



The set consists of 4 safety signs, 10x10cm or 15x15cm stickers.

It allows to compose your own sign **PIXX** from **"Safety signs**" table by selection stickers and arrow rotation.

ORDERING

PRIMOS SGN LED	0000 - EN -	SS - 1W -	AT	- 31	ı -	М	- 1	s -	9016	-	PI21
System variant:											
AT – autotest											
CT – centraltest											
CB – centrally supplied luminaire											
CBAM – centrally supplied luminaire, with address module											
LVAM – centrally low voltage supplied luminaire with address module											
Emergency operation time:											
1h – emergency operation time of 60 minutes											
3h – emergency operation time of 480 minutes											
X – not applicable (CB, CBAM, LVAM)											
Operation mode:											
M – maintained											
N – night											
X – not applicable (CB, CBAM, LVAM)											
Ambient temperature range:											
TS – standard ambient temperature range											
TE – extended ambient temperature range											
Housing colour:											
9016 - 🔿 RAL 9016											
– other on special order											
Safety sign:											
– see table " SAFETY SIGNS "											
S – set of safety signs											
NOP – plate without safety sign											
X – without PC plate											